

Please log in to your <u>Application Portal eVision</u> on <u>https://evision.brunel.ac.uk</u> and check your registration status. You must be **FULLY REGISTERED**.

To get access to your Brunel email account and other services including the Microsoft Office 365 apps and the internet on campus, you must be at least **PROVISIONALLY ENROLLED.**

- 1. <u>Applicant No registration task or status:</u> Please accept your conditional offer and meet your offer conditions stated on your offer letter (for example, to pay the deposit/ provide sponsorship
- 2. New student not yet enrolled: Complete the Checklist on your application portal eVargus (Y) legist3bffe

Brunel

Brunel University London #DiscoverBrunel

1 ?

Username: your student number

password: your date of birth (DDMMYY)

For Example:

Username: 2020201

Password: 040198 (if your date of birth is 4th January 1998)

Please note that:

You will be asked to change your password after your first successful log in.


Please keep this password safe and remember it as you will need this same password to log in to other accounts such as your Brunel email address, Blackboard Learn, Microsoft Services, Connect Portal, etc. We will give you more details in the Information Talks.

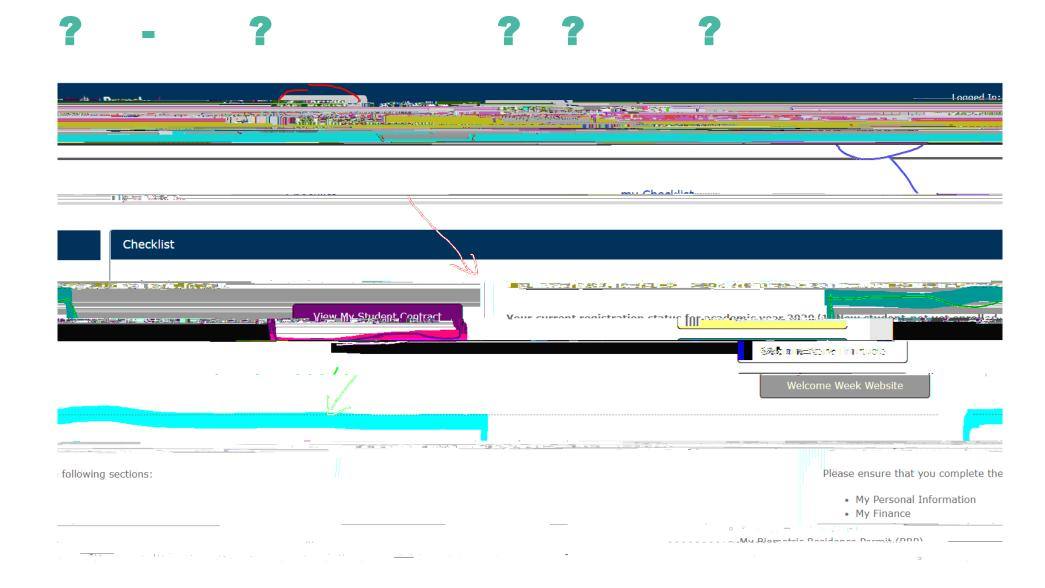
If you forget your new password, please get in touch with the Student Centre (<u>Student.Centre@brunel.ac.uk</u>) or Computing Support (<u>Computing-Support@brunel.ac.uk</u>) who will be able to re-set it to your date of birth again.

Brunel University London #DiscoverBrunel

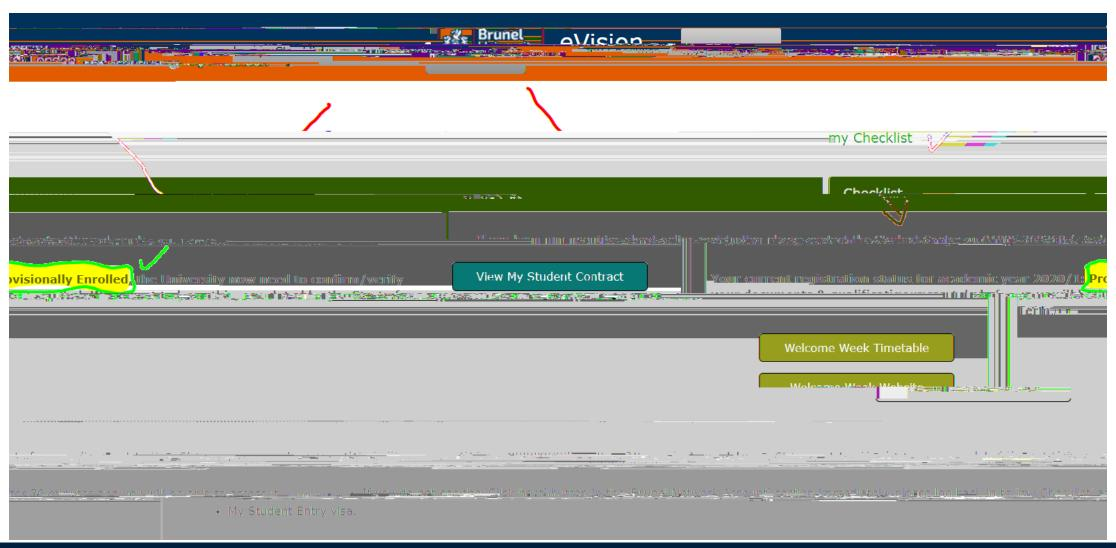












? ??

